

epraise Home learning Spring term 2021



At school we are working hard to provide you with learning that you can access at home over the coming weeks. You can expect learning that follows the curriculum that you have been studying in school. Your home learning will follow the same format shown in **Help Sheet 1.**

These will be packed full of activities for you to engage with every subject.

Your teachers will:

- set tasks for you to complete in all your different subjects;
- provide you with regular feedback through ePraise;
- invite to weekly tutor time (invitations sent through email/ePraise);
- be available during the week in case you need some help;
- award points for home learning completed.

As home learners you will:

- complete tasks set for you on ePraise in your different subjects;
- upload completed work on time;
- accept and attend weekly tutor time if you can get online at the set time.
 Invitations will be sent on ePraise. We know not everyone can attend, but if you can please see Help Sheet 5 for Microsoft Teams guide and etiquette;
- work as hard as you can and take pride in what you do;
- do your work in chunks and give yourself breaks between, just like at school;
- establish a routine with your parents/carers that works for you and your family (see Help Sheet 2 for a possible timetable);
- try and do some reading each day;
- need to take time for self-care and personal well-being.



If I get stuck, will a teacher help?

Should you get to a point where you cannot continue with a piece of work because you need some help, put that work to one side. There is no point worrying about something that you cannot do! Go to another home learning task that you can get on with.

You can email your teacher to ask for some advice. **Help Sheet 5** shows you how to do this if you have forgotten. Please be aware that teachers are working with pupils in school as well as managing home learning. They will get back to you when they are able to.

How can I send my work to my teacher?

You can do this through ePraise. Help Sheet 4 shows you how.

Do I need to be as careful with spelling as I would in school?

Yes, please! If you are using Word, Publisher or PowerPoint, then the squiggly red line will show you words that need correcting. Right click to get the possible words.

You can also right click on most words to provide a synonym. Go on, discover new words.

Fruits of Faith don't apply at home, right?

You are a Walkwood pupil, so the Fruits of Faith are still important. These will be part of each home learning task too.

f	f riendliness	We treat others as we would want to be treated.
	f orgiveness	We accept an apology from someone, and offer one freely.
3	a spiration	We look to be our very best and make the most of life.
a	a chievement	We always try our best, so we can make the most of opportunities.
	i nquisitiveness	We think freely and in new ways, and explore new ideas.
1	i nclusiveness	We include other people, loving them even if we find liking them hard.
t	t olerance	We accept the ideas and beliefs of others, even if they are not our own.
	t hankfulness	We give thanks for each other, and for what we learn together.
h	h onesty	We tell the truth clearly and we are true to ourselves.
	h onour	We show respect to others and know that all people are God's creation.



2

Help Sheet 1 Home learning sheet for all subjects

	Subject:			Year group:	
	Topic:				
	Objective(s):				
	For fortnight beginning:			Link to curriculum:	
Fruit of Faith:	beginning.	because		curriculum.	
Superhero:		when			
Supernero		when			
Silver					
standard					
(1 Epraise point)	(Remember to no	te the point	s you will be awarded	d for each task)	
		·			
success					
Gold					
standard					
(2 Epraise					
points)					
success					
Star challenge	(Remember to alv	ways challer	nge yourself and gain	as many points	as possible)
(3 Epraise point)					
success					



Help Sheet 2 Possible weekly timetable

	Monday	Tuesday	Wednesday	Thursday	Friday
09.00 – 09.40	English	Maths	English	Maths	English
Break					
09.50 – 10.30	Science	Humanities	Science	Humanities	Science
Break					
10.40 – 11.20	Humanities	SSE	Choice	SSE	Humanities
Break					
11.30 – 12.10	Choice	Choice	SSE	Choice	Choice
Lunch					
13.00 – 13.40	Maths	English	Maths	English	Maths
Break					
13.50 – 14.30	SSE	Reading	Choice	Reading	Choice
14.30 – 14.50	Reading	Choice	Reading	Choice	Reading



A blank version to match what is possible in your home:

	Monday	Tuesday	Wednesday	Thursday	Friday
Break					
Break					
Break					
Lunch					
Break					



Help Sheet 3 Fruits of Faith challenge

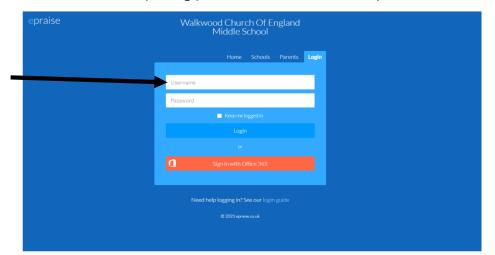
Friendliness We treat others as we would want to be treated.	Forgiveness We accept an apology from someone, and offer one freely.	Aspiration We look to be our very best and make the most of life.	Achievement We always try our best, so we can make the most of opportunities.
Do a kind act for someone else to help to brighten their day. Perhaps you could make a class playlist with everyone choosing an uplifting song so everyone can play it whilst they work.	Be gentle with yourself when you make mistakes. Do you need to make an apology? Sorry can go a long way.	Can you teach yourself something new? Decide on a language for the day and learn the words for hello, thank you and any others you want to know.	Can you create a celebration cup? What have you achieved that you are proud of? E.g. being brave, finding ways to relax, learning who you can lean on for support.
Inquisitiveness We think freely and in new ways, and explore new ideas. Take five minutes to sit	Inclusiveness We include other people, loving them even if we find liking them hard. Keep in touch with someone you can't see	Tolerance We accept the ideas and beliefs of others, even if they are not our own. Ask other people about things they've enjoyed	Thankfulness We give thanks for each other, and for what we learn together. Can you make someone a thank you card to explain
still and just breathe. What ideas come to your mind?	face to face. Use whatever technology you have available to connect with people you care about.	recently	why you are grateful? Maybe a poster to thank delivery drivers or NHS workers?
Think about new stuff you have come across within your home learning.			GRATITUDE
	Honesty We tell the truth clearly and we are true to ourselves. Explore your well-being, think about recognising emotions and developing resilience. Try watching the following video and trying out some of the techniques they share or complete the activity sheets	Honour We show respect to others and know that all people are God's creation. Look for good in others and notice their strengths. Draw a strength 'family tree' either for your family, friends or class. Think about how these character strengths you all have can help you overcome	
	https://www.bbc.co.uk/teach/g rowth-mindset-and-wellbeing- lesson/z4g4382	overcome challenges together.	



6

Help Sheet 4 Pupils' guide: How to use ePraise for home learning

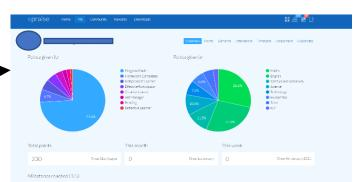
Log onto to ePraise in the usual way using your school username and password:



Accessing your home learning

epraise Home Me Comm	uunity Rewards Downloads	
Walkwood Church Of Engl This week 1.0 2.0 2.0 2.0 2.0 2.0 2.0 2.0 2	Today 1.0 Way	e you have logged in and found your to this screen click the 'Me' Tab at the to take you to your profile.
Student's live stream		Teacher's live stream

Your profile will then appear just like in the picture to the right





7

Once on your profile you are able to access all of your home learning quickly and easily one of two ways.

epraise Home Me	Community Rev	vards Downloads			
			Overview Points D	Demerits Attendance	Timetable Assessment Classnotes
Points given for		 Progress Made Homework Com Independent Lea Effective Particip Creative Learner Self Manager 	Firstly, you can cli This will show you have been set by	u all of th	e work you
		Reading L	11.5%	27.3%	● ICT
Total points 230	Since 31st August	This month O	Since 1st January	This week	Since 4th January 2021

epraise Home Me Community Rewards Downloads		
Overview Points Demerits Attendance Timeta	able Assessment Classnotes	On this screen you can see the work set, the date due
ICT - ICT - Home Learning	Show	and the download tab to
Hello Year 6 ICT!	Recent	access the specific learning
I have attached a home learning pack for you to complete during your time away from school. Please complete the tasks set at the level you wish to complete. This should be about four lessons worth so this should last for the next four weeks. I will upload further tasks to epraise to see you through uptile term at a	By type	pack.
later date so keep a lookout! :) Please upload any completed tasks to e-praise so I can give feedback on them.	types Hamework (4)	Once you click on the
If you have any questions please feel free to email me on rmacdonald@walkwoodms.worcs.schuk and I will try to respond as quickly as pour a	Classwork (1)	download tab the learning pack will download onto
Hope to see you all soon.		your device ready for you
Best wishes,		to use.
Mr Mac	l	
Classwork Due in 17 days (22/01/2021) Set 05/01/2021		

Tashaalaar Faad Tash



		Overview Points Dem	erits Attendance Timetable Assessment Cla	ssnota
Points given for		Points given in		
6.7%	 Progress Made Homework Complete Independent Learner Erfective Participator Creative Learner Self Manager Self Manager Reading Reflective Learner 	6.6% 7.5% 10.6%	 Maths English Spiritual and Soical Edit Science Technology Humanities Tutor ICT 	
Total points	This month	Т	his week	
230	Since 31st August	Since 1st January	O Since 4th January	2021
Milestones reached (1/5)			
epraise Home Me	e Community Rewards Downloads		88 C	
Planner			Weekly Todo	Completed
	17th January - 23rd Janu	iary 2021	Show	
Sun Mo 17th Jenuery 18th Jer		Thu Fri 21st Jenuary 22nd Jenuary	Sat Set date 23rd January Due dat	
Human Human		ICT ICT - Home Learning	Key	
0		66	Due Overdue	
	can move through the	Technology	Complete	
		Food Tech		

The second way of accessing your learning packs is through your 'Planner'

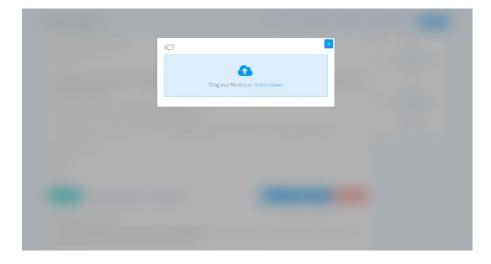


Uploading completed work to ePraise

To upload your completed work, select the upload button found in the classnotes section.

praise Home Me Community Rewards Downloads	
Overview Points Demerits Attendance Timet	ble Assessment Classnotes
ICT - ICT - Home Learning	Show
Hello Year 6 ICT!	Recent
I have attached a home learning pack for you to complete during your time away from school. Please complete the tasks set at the level you wish to complete	More
This should be about four lessons worth so this should last for the next four weeks. I will upload further tasks to epraise to see you through until half term a later date so keep a lookout! :)	By type
	All types
Please upload any completed tasks to e-praise so I can give feedback on them.	Homework (4)
If you have any questions please feel free to email me on rmacdonald@walkwoodms.worcs.sch.uk and I will try to respond as quickly as possible.	Classwork (1)
Hope to see you all soon.	
Best wishes,	
Mr Mac	
Classwork Due in 17 days (22/01/2021) Set 05/01/2021	
Tashaalaay Faad Tash	

Once you have clicked this button you will see this screen...



From here all you need to do is drag and drop your completed work (file) and this will then upload and save.

Alternatively, you can click the choose file button and select the piece of work you want to upload.

Frequently Asked Questions and answers:

Why won't my file upload?

This is usually down to the type of file that you select. As long as it is an Office file, then this should be able to upload (Word, PowerPoint, Paint, Excel, Publisher)

What do I do if my file size is too big to upload?

If the file you are trying to upload is too large, then you can email your subject teacher directly.



Select Outlook and click New message

	Outlook	بر Search	Walkwood
≡	New message		⊳ Send 🔋 Attach ∨ 🕲 Encrypt 💼 Discard …
\sim	Favourites	⊘ Inbox ★ Filter ∨	То
	Inbox		Cc
\triangleright	Sent Items		
Ø	Drafts		Add a subject
	Add favorite		
\sim	Folders		
\sim	Inbox		

Then in the **'To'** box type in the teacher's surname – a list will appear and you can select the correct person.

What do I do if I can't access my ePraise account?

In the rare case of not being able to access your ePraise account contact:

Option 1: Lourdes IT via your parent/carer.

Option 2: Contact your form teacher through email (see above for how to do this)

What if I haven't got Office 365 at home?

Do not worry all students have access to all Microsoft Office programs via Office 365. Just log in using your school username and password as you would for ePraise. This will give you access to all programs to be used at home.



Help Sheet 5: Pupils' guide How to use Microsoft 365 & Teams etiquette

How to Login

On any web browser, e.g. Google Chrome, Internet Explorer, Safari etc, go to www.office.com

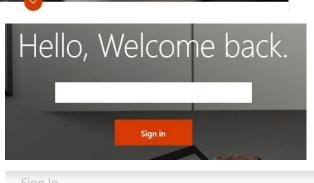


Click sign in and sign in with your full school email address which is your computer username followed by **@walkwoodms.worcs.sch.uk**

You will then be directed to the login page for our school – this is like if you are logging into a computer in school, so your username is your computer log in you would normally use and the password is the one you set at school. For example:

<u>19akhan@walkwoodms.worcs.sch.uk</u> (the year you started Walkwood)

Once you sign in, you will get the page below

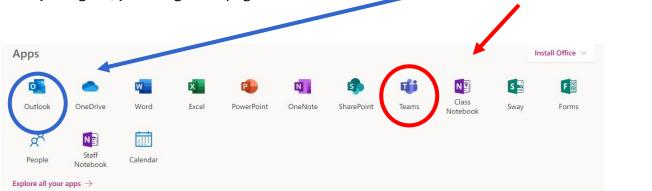


Sign In

Type your user name and password

User name

Password:



The blue circle shows the program that you use for emails. You can then email your teacher if you want some information or advice.

The red circle shows the icon for Teams. You should now see all the Teams that we have set up for you at school. The link for a Teams meeting will also be available within ePraise.

Downloading the Teams App

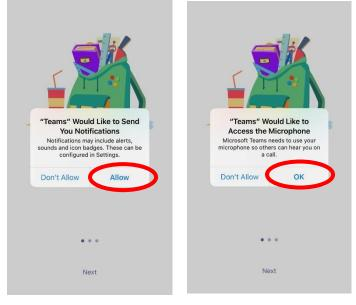


•••• 3 4G 17:32 ⋪ 78% The Microsoft Teams app is available for free on the Q teams Cancel App Store (iPad and iPhone) or Google Play store (Android tablets and phones). Search for Teams and **Microsoft Teams** P amwork look for the purple Teams icon circled in red and ** download. Once it is downloaded, open the app and log in. **Microsoft Teams** 3 4G 17:38 76% Sign in using your work, school, or Cancel Microsoft account. Sign In @egslough.staracademies.org 💿 Get help with signing in Welcome to Microsoft Teams! Type your user name and password. A happier place for teams to work together. User name: q w е r t y u i o p Password: d g h j k f 1 а S Sig Sign In ♤ Ζ хс V b n m $\langle \times \rangle$ Sign up for free @ (123 space

Sign in with your school email address and password for example:

19kjones@walkwoodms.worcs.sch.uk (the year you started Walkwood)

You will then be directed to the login page for the school – this is like if you are logging into a computer in school, so your username is your computer log in you would normally use at school and the password is the one you set at school.



Turn on notifications for Teams so that you get an instant notification when your teacher has invited you to a tutor chat or subject drop in clinic.



Usernames in Office 365

For Office 365 and Teams, you will log in with your school email address. This is usual a two digit number (the year you joined Walkwood Church of England Middle School) followed by your first initial and full surname, without spaces. The first part of the email address is <u>exactly</u> the same as the username you log into the school computers, followed by <u>@walkwoodms.worcs.sch.uk</u>

Compulsory Teams Etiquette

The word 'etiquette' means behaving in a socially acceptable way, or code of polite behaviour among members of a particular group. In Walkwood, this means applying the Fruits of Faith in online conversations.



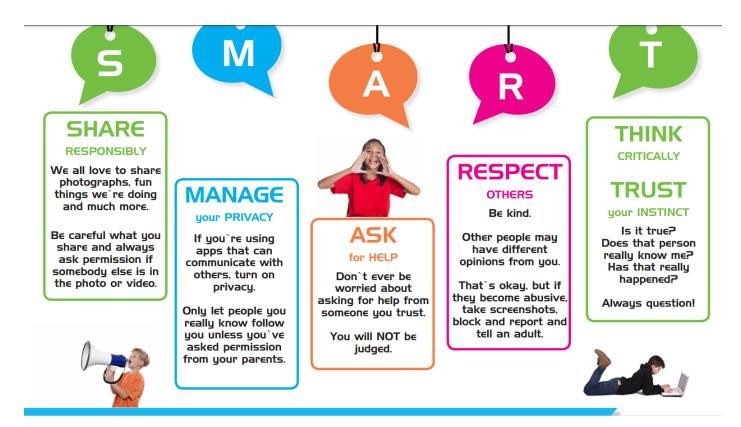
When you are joining an online tutor time the following etiquette must be followed:

- Make sure that you are in a quiet, safe environment, free from distractions. Ideally, this should not be your bedroom.
- Make sure that you are dressed appropriately in clothes that would be suitable for a school nonuniform day – please ensure that you are not wearing anything which would cause you or others embarrassment or offence. Make sure that there is nothing in the background which might cause embarrassment or offence.
- You should let the rest of your household know when you will need access to the computer / device and will be involved in a "live" session.
- Just like in the classroom, it is rude to talk at the same time as the teacher. So, keep your microphone on mute unless you want to ask a question or say something. When you have got permission to speak, say what you want to say, and then mute your microphone again.
- You do not have to turn your camera on. Most pupils prefer to leave the camera on, but if you want to switch it off, you can.
- Interact with your teacher and other pupils respectfully and sensibly. Always use appropriate language.
- You must not record or take photos of teachers or pupils during Teams sessions.
- Be aware that, like with all Office 365 applications, anything posted on Teams can be accessed by school. You should not share personal information or make personal comments about other people.

If you do not follow these rules which have been designed to keep you safe online, we will contact home and there will no longer be invites to any online sessions.



Help Sheet 6 IMPORTANT: Online Safety





Help Sheet 7 Useful websites for further support during lockdown

Web address	Content
www.actionforhappiness.org	Website about happiness and different
	games to play, poems to read and quotes.
https://www.headspace.com/meditation/kids	Examples of ways to meditate and the
	benefits of this when feeling anxious.
https://www.bbcgoodfood.com/howto/guide/10	Information about good food and exercise.
-mindfulness-exercises-kids	
https://young.scot/get-informed/north-	List of fun extra-curricular things to do in
lanarkshire/50-things-to-do-while-in-lockdown	lockdown.
https://www.woodlandtrust.org.uk/blog/2021/0	Exploring the outdoors while in lockdown.
1/lockdown-activities-kids-winter/	

